

DAILY SPICES REPORT

13 May 2025

- JEERA
- DHANIYA
- TURMERIC



Kedia Stocks & Commodities Research Pvt. Ltd.





NCDEX Future Market Update

Commodity	Expiry	Open	High	Low	Close	% Change
TURMERIC	20-Jun-25	13,900.00	14,230.00	13,820.00	14,116.00	3.61
TURMERIC	20-Aug-25	14,070.00	14,076.00	13,840.00	14,022.00	3.58
JEERA	20-Jun-25	21,700.00	22,290.00	21,695.00	22,195.00	4.18
JEERA	18-Jul-25	22,335.00	22,365.00	22,100.00	22,240.00	3.42
DHANIYA	20-Jun-25	7,044.00	7,094.00	6,930.00	6,990.00	0.66
DHANIYA	18-Jul-25	7,128.00	7,130.00	7,100.00	7,120.00	1.51

Spot Market Update

Commodity	Place	Price	% Chg
Jeera	उंझा	21,966.10	-0.52
Jeera	जोधपुर	22,450.00	0.45
Dhaniya	गोंडल	7,128.30	0.18
Dhaniya	कोटा	7,709.15	1.35
Turmeric (Unpolished)	निजामाबाद	13,741.90	1.65
Turmeric (Farmer Polished)	निजामाबाद	14,535.70	1.39

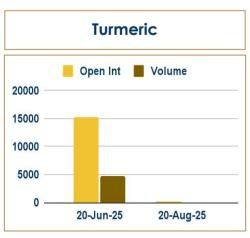
Currency Market Update

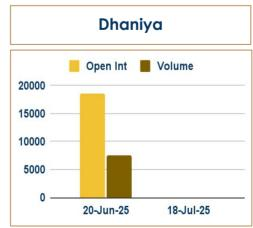
Currency	Country	Rates
USDINR	India	84.79
USDCNY	China	7.20
USDBDT	Bangladesh	121.20
USDHKD	Hongkong	7.79
USDMYR	Malaysia	4.33
USDAED	UAE	3.67
EURUSD	Europe	1.11

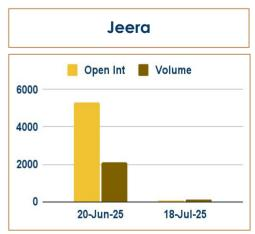
Open Interest Snapshot

Commodity	Expiry	% Change	% Oi Change	Oi Status
TURMERIC	20-Jun-25	3.61	4.97	Fresh Buying
TURMERIC	20-Aug-25	3.58	2.44	Fresh Buying
JEERA	20-Jun-25	4.18	7.38	Fresh Buying
JEERA	18-Jul-25	3.42	0.00	Short Covering
DHANIYA	20-Jun-25	0.66	3.71	Fresh Buying
DHANIYA	18-Jul-25	1.51	0.00	Short Covering

OI & Volume Chart








Page No. 2











Technical Snapshot



BUY JEERA JUN @ 22000 SL 21700 TGT 22300-22500. NCDEX

Spread JEERA JUL-JUN 45.00

Observations

Jeera trading range for the day is 21460-22660.

Jeera gains as the ceasefire between India and Pakistan eased concerns of escalating warfare.

Total arrivals in major mandis rose to 32,900 bags from 28,000 bags in the previous session, increasing supply side pressure.

Traders attributed the fall mainly to the conclusion of the retail season and continued inactivity on the part of foreign buyers.

In Unjha, a major spot market, the price ended at 21966.1 Rupees dropped by -0.52 percent.

Trading Levels

Commodity	Expiry	Close	R2	R1	PP	\$1	\$2
JEERA	20-Jun-25	22,195.00	22660.00	22430.00	22060.00	21830.00	21460.00
JEERA	18-Jul-25	22,240.00	22500.00	22380.00	22240.00	22120.00	21980.00









Technical Snapshot



BUY DHANIYA JUN @ 6950 SL 6850 TGT 7050-7150. NCDEX

Spread

DHANIYA JUL-JUN

130.00

Observations

Dhaniya trading range for the day is 6840-7168.

Dhaniya gained on lower level buying after prices dropped due to higher arrivals.

Total coriander arrivals declined significantly to 34,400 bags as against 40,700 bags recorded in the previous session.

A large amount of old stock coming into the market as well as new crop weighed on prices.

In Gondal, a major spot market, the price ended at 7128.3 Rupees gained by 0.18 percent.

Trading Levels

Commodity	Expiry	Close	R2	R1	PP	\$1	\$2
DHANIYA	20-Jun-25	6,990.00	7168.00	7078.00	7004.00	6914.00	6840.00
DHANIYA	18-Jul-25	7,120.00	7146.00	7132.00	7116.00	7102.00	7086.00









Technical Snapshot



BUY TURMERIC JUN @ 14000 SL 13800 TGT 14300-14500. NCDEX

Spread

URMERIC AUG-JUN

-94.00

Observations

Turmeric trading range for the day is 13646-14466.

Turmeric prices rallied as support seen after easing of tension between India and Pakistan border.

Total arrivals rose to around 57,500 quintals, up significantly from 29,860 quintals in the previous session.

However downside seen limited as persistent concerns about low arrivals and lower production estimates.

In Nizamabad, a major spot market, the price ended at 14535.7 Rupees gained by 1.39 percent.

Trading Levels

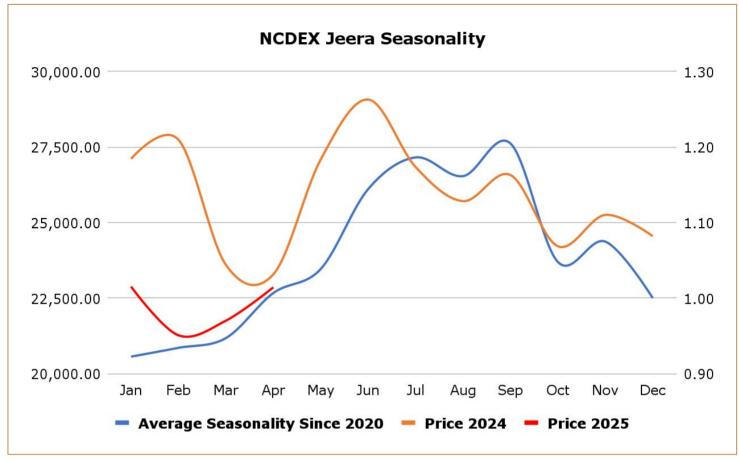
Commodity	Expiry	Close	R2	R1	PP	S 1	S2
TURMERIC	20-Jun-25	14,116.00	14466.00	14292.00	14056.00	13882.00	13646.00
TURMERIC	20-Aug-25	14,022.00	14216.00	14120.00	13980.00	13884.00	13744.00

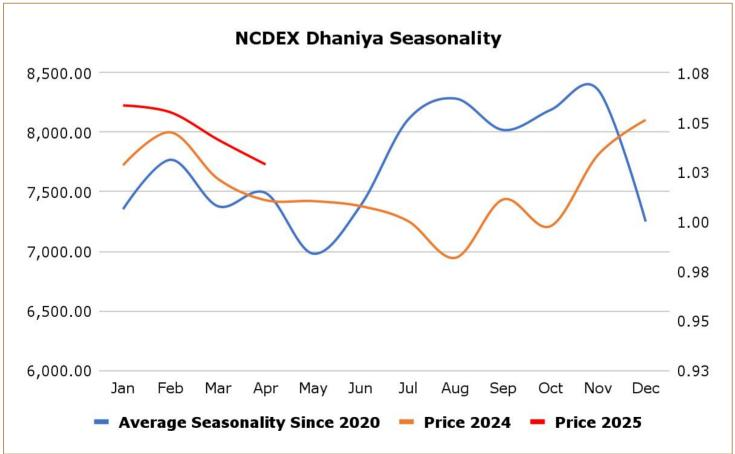














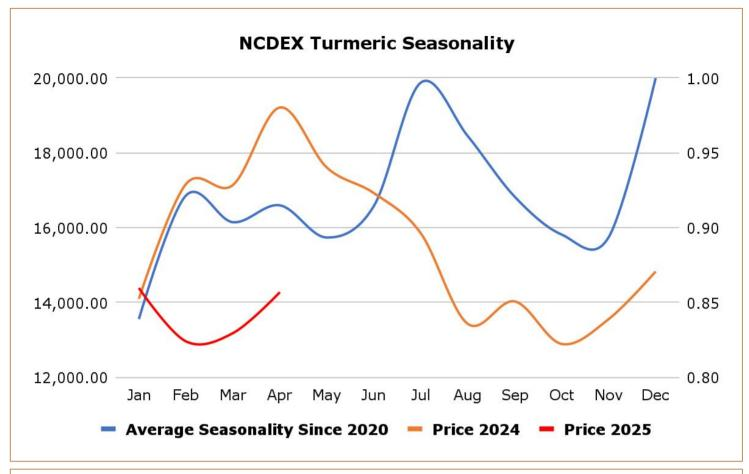


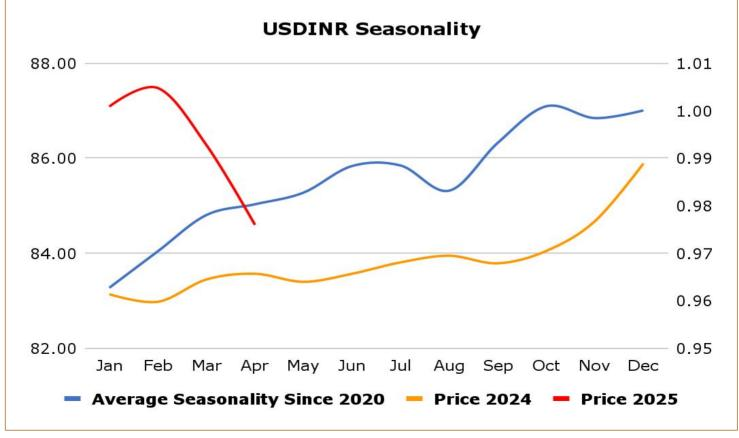



















This Report is prepared and distributed by Kedia Stocks & Commodities Research Pvt Ltd. Our SEBI REGISTRATION NUMBER - INH000006156. for information purposes only. The recommendations, if any, made herein are expressions of views and/or opinions and should not be deemed or construed to be neither advice for the purpose of purchase or sale through KSCRPL nor any solicitation or offering of any investment /trading opportunity. These information/opinions/ views are not meant to serve as a professional investment guide for the readers. No action is solicited based upon the information provided herein. Recipients of this Report should rely on information/data arising out of their own investigations. Readers are advised to seek independent professional advice and arrive at an informed trading/investment decision before executing any trades or making any investments. This Report has been prepared on the basis of publicly available information, internally developed data and other sources believed by KSCRPL to be reliable. KSCRPL or its directors, employees, affiliates or representatives do not assume any responsibility for or warrant the accuracy, completeness, adequacy and reliability of such information/opinions/ views. While due care has been taken to ensure that the disclosures and opinions given are fair and reasonable, none of the directors, employees, affiliates or representatives of KSCRPL shall be liable for any direct, indirect, special, incidental, consequential, punitive or exemplary damages, including lost profits arising in any way whatsoever from the information/opinions/views contained in this Report. The possession, circulation and/or distribution of this Report may be restricted or regulated in certain jurisdictions by appropriate laws. No action has been or will be taken by KSCRPL in any jurisdiction (other than India), where any action for such purpose (s) is required. Accordingly, this Report shall not be possessed, circulated and/ or distributed in any such country or jurisdiction unless such action is in compliance with all applicable laws and regulations of such country or jurisdiction. KSCRPL requires such a recipient to inform himself about and to observe any restrictions at his own expense, without any liability to KSCRPL. Any dispute arising out of this Report shall be subject to the exclusive jurisdiction of the Courts in India.



KEDIA STOCKS & COMMODITIES RESEARCH PVT LTD

Mumbai, India

SEBI REGISTRATION NUMBER - INHO00006156

For more details, please contact: +91 93234 06035 / 96195 51022

Email: info@kediaadvisory.com